

CPS9H Series Cylinder Position Switches

NITRA CPS9H Series cylinder position switches are general purpose switches for use with cylinders having a magnetic piston. The switches are designed to mount on cylinders with 4mm square







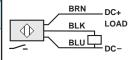




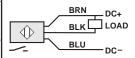
CPS9H-AP-F

Wiring

NITRA CPS9H Series Cylinder Position Switches						
Part No.	Description		Weight (lbs)			
CPS9H-AP-A	Pneumatic cylinder switch, for position sensing, magnetic, square, normally open, 3-wire, 5-28 VDC, electronic PNP transistor output, status LED, 9.8 ft. (3.0m) cable with wire leads. Can be mounted on cylinders with 4mm square T-slots.	\$21.50	0.2			
CPS9H-AN-A	Pneumatic cylinder switch, for position sensing, magnetic, square, normally open, 3-wire, 5-28 VDC, electronic NPN transistor output, status LED, 9.8 ft. (3.0m) cable with wire leads. Can be mounted on cylinders with 4mm square T-slots.	\$21.50	0.2			
СРЅ9Н-АР-F	Pneumatic cylinder switch, for position sensing, magnetic, square, normally open, 3-wire, 5-28 VDC, electronic PNP transistor output, status LED, 0.5 ft. (0.15m) cable with M8 snap-fit connector. Can be mounted on cylinders with 4mm square T-slots.		0.2			
CPS9H-AN-F	Pneumatic cylinder switch, for position sensing, magnetic, square, normally open, 3-wire, 5-28 VDC, electronic NPN transistor output, status LED, 0.5 ft. (0.15m) cable with M8 snap-fit connector. Can be mounted on cylinders with 4mm square T-slots.					

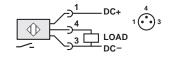


CPS9H-AP-A

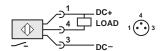


CPS9H-AN-A

NITRA CPS9H Series	Cylinder Switch Specifications		
Operating Voltage	5-28 VDC		
Voltage Drop	0.5 V @ 200 mA		
Current Rating	0.2 Amps Max.		
Wire Size	26AWG (0.13mm²)		
Switching Power	4.8 watts Max.		
Short Circuit Protection	No		
Reverse Polarity Protection	Yes		
Overload Protection	No		
Leakage Current	< 0.01 mA		
Sensing Technology	GMR		
Off Delay Time	150-200 ms		
Function Display	PNP switching status green / NPN switching status red		
Switching Frequency	< 1000 Hz		
Magnetic Sensitivity	4 millitesla (40 gauss)		
Housing Materials	ABS		
Operating Temperature	-14°F to 158°F (-10°C to 70°C)		
Protection Rating	NEMA 6 / IP 67		
Agency Approvals	CE, RoHS, REACH		



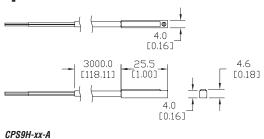
CPS9H-AP-F



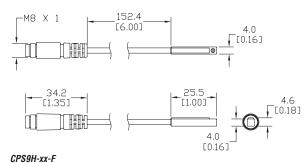
CPS9H-AN-F

Dimensions

mm [inches]



wire length tolerance +12" / - 0"



cable length tolerance \pm 1.5"



CPS Series Cylinder Position Switches

The NITRA CPS Series of cylinder position switches offers a robust, yet cost-effective, interface between pneumatic or hydraulic actuators and electrical control systems. Using state-of-the-art magnetic sensing technology, these switches are designed for use with cylinders that have a magnet incorporated in the cylinder piston. They can be used to provide cylinder position indication, cycle count, or to confirm operation

NITRA cylinder position switches are now available in nine styles with accessories to fit many different styles of cylinders or actuators. The switches are designed for general purpose applications on most popular cylinder brands with sensor grooves, on round body cylinders using CPSB Series mounting bands or on tie rod cylinders using CPSA Series adapters. Harsh duty applications can use the CPSF Series switches with CPSS stainless steel mounting bands if needed.

NITRA cylinder position switches are available in 3-wire DC, PNP normally open, PNP normally closed, and NPN normally open electronic solid state configurations. Switches include integral cable with either an M8 or M12 wiring connector or wire leads. Integral LED indication provides switch status for speedy switch positioning and troubleshooting. Pre-tested for use with NITRA pneumatic cylinders, these switches are also suitable for use with other brands of cylinders with magnetic pistons.

Features

- Electronic switch output, PNP (normally open or normally closed) or NPN (normally open)
- · Solid state reliability, no moving parts for longer life
- AMR sensing technology with small hysteresis for precise sensing
- GMR sensing technology for basic industrial applications
- Compact and easy to mount on round body, tie rod, and extruded body cylinders
- · LED switch status indication
- Integral cable with M8 or M12 wiring connector or 2-meter wire leads
- · Electronic switch performance at reed switch prices



CPSB Band Assembly



CPSA Adapter Assembly



E-series cylinder with switch

Technology Comparison

Reed Switch vs. AutomationDirect CPS Series Electronic Switch						
	Mechanical Reed Switch	AutomationDirect CPS Series Electronic Switch	Details			
Durability	low (1-2 million cycles typical)	high (virtually unlimited number of cycles)	Reed switchs can stick, break, bounce and are prone to wear			
Repeatability	low	high	Mechanical wear of reed switches can lead to switch point drift			
Response time	low	high	Reed switches have a slower response time than electronic switches, resulting in lower switch accuracy			
Sensitivity to magnetic fields	low	high	Electronic sensors, more sensitive than reed switches, operate reliably even with weak magnetic fields			
Temperature stability	high	high	Both switch technologies are extremely stable over the entire temperature range			
Longevity	low	high	Electronic sensors are insensitive to long term effects of magnetic fields. Reed switches can become permanently magnetized over time.			
Response sensitivity	medium	high	Electronic sensors have small hysteresis and are exceptional for short stroke cylinders			
Price	low	low	Reed switches are usually much less expensive than electronic switches. The AutomationDirect CPS Series offers all the advantages of an electronic cylinder position switch at reed switch prices.			

AMR vs. GMR Technology

Two solid state magnetic sensing technologies used for pneumatic cylinder position are GMR (Giant Magnetoresistive) and AMR (Anisotropic Magnetoresistive). Both sensing technologies consist of layers of ferromagnetic material that change in electrical resistance when exposed to an external magnetic field.

AMR based switches have a higher sensitivity and narrower sensing field compared to less expensive GMR based switches. AMR switches are a better choice for cylinders with short strokes.



CPS Series Cylinder Position Switches

Position Switch Cross Reference Chart						
NITRA Switch Type	Cylinder Brand (may fit some of these cylinders)	Photo Example	Groove Illustration			
CPS CPSF	NITRA A-Series, D-Series, F-Series		Round Cylinder A Band (CPSB or CPSS Series)			
CPS9C	DE-STA-CO Robohand SMC Compact Air		2.53 Min. +/- 0.1 R 2.13 +/- 0.05			
CPS9D	Fabco Numatics Rotomation		1.52			
CPS9F	NITRA G-Series Fabco Festo Numatics Rotomation		4.4 T			
СРЅ9Н	NITRA E-Series NITRA H-Series		3.05 5.0 4.2 R.O.2			
CPS9M	Norgren		5.1 +/-0.1 R 3.25			
CPS9Q	NITRA G-Series Parker		4.4 T			
CPS9T	SMC		1.06 + 5.5 - 7.2 - 7.2			